



S12-100GEL C





Series	GEL	Warranty	See Warranty Terms		
Volts	12	Design	Grp 31		
Cells	6				
Terminal Type		F12(M8)			
Included Hardware		M8 stainless bolts & washers			
Size & Thread		M8			
Charge Discharge					
Charge Voltage Range		14.3V @ 25°C (77°F)			
Float Voltage Range		13.7V @ 25°C (77°F)			
Recommended Charge Current		25 A			
Maximum Charge Current		35 A			
Self-Discharge Rate		Less than 2% per month at 25°C (77°F)			
Internal Resistance		5 mΩ			
Capacity					
Cold Crank Amps	(CCA) 0°F / -18	3°C	800		

@ 100 Hour Rate 120 AH			1.20 A			
Hour Rate	Capacity / AMP Hour		Current / AMPs			
	102%	100%	85%	65%		
Capacity Affect by Tempera	40°C (104°F)	25°C (77°F)	0°C (32°F)	-15°C (5°F)		
Reserve Capacity (RC @ 75		70 Minutes				
Reserve Capacity (RC @ 25		220 Minutes				
Marine Crank Amps (MCA) 32°F / 0°C				1000		

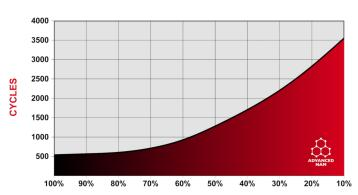
@ 20 Hour Rate 100 Al		Н		5.0 A				
@ 10 Hour Rate 88 AF		1		8.8 A				
@ 5 Hour Rate	78 AH				15.6 A			
Cut Off Voltage			Constant Current Discharge					
VPC			2 hr	3 hr	5 hr	8 hr	10 hr	
VPC		62.1	33	27	18.2	11.9	10.5	

Specifications				
Weight	29 kg	64 lbs		
Length	328 mm	12.91"		
Width	175 mm	6.89"		
Height Incl. Term.	220 mm	8.66"		

Product measurements & weights are calculated based on sample data. Individual specifications are subject to vary due to the manufacturing process & battery components.

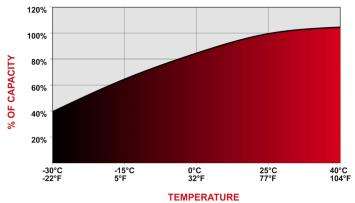
Container	ABS
Cover	ABS
Handles	Nylon Strap

Cycle Life vs. Depth of Discharge

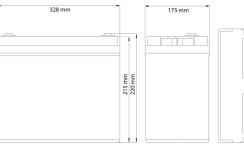


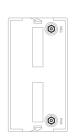
DEPTH OF DISCHARGE

Capacity vs. Temperature



Detailed Illustration

















Rev.#1 | April 2024